



## Sink Leonardo Gold 20" x 20" – U/M

Kitchen Sinks

Code: 1013 669

AISI 304 Stainless steel Satin finish Undermount x cross bending for easy water draining



#### **DETAILS**

Series	Leonardo
Coloring	Gold
Finish	Satin finish
Finish	PVD
Material	AISI 304 stainless steel
Thickness	16 Gauge (1.5 mm)
Inset type	Undermount
Overall dimensions	19 <sup>11/16</sup> " x 19 <sup>5/16</sup> "



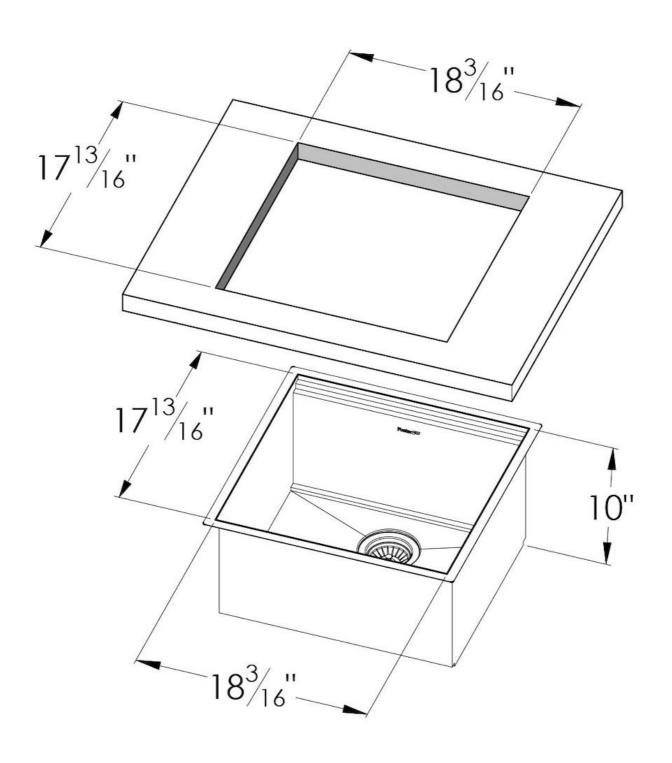
Bowls dimensions	1 bowl 18 <sup>3/16</sup> " x 15 <sup>3/4</sup> "
Bowls depth	10"
Cut out	18 <sup>3/16</sup> " x 17 <sup>13/16</sup> "
Waste fitting type	$3^{1\!/\!2^{\circ}}$ - with stainless steel basket
Bowls bottom	X cross bending for easy water draining
Underside	Protected with heavy duty undercoating
Fixing system	Undermount fixing kit (brass insert and clips)
FEATURES	
Diamond-shape bottom	The draining of water is an important feature in a sink, and it's always taken good care of in Foster products. In the bent-welded sinks, which would have a flat bottom, the proper draining is guaranteed by the elegant beveling, which helps the water flow.
High thickness	1.5 mm thick steel. A significant thickness, which guarantees the maximum sturdiness and durability.
Basket 3,5" waste fitting	The drain is equipped with a large 3.5" drain, with the practical basket cap that prevents the discharge of solid parts.
Triple recess - sliding accessories	The Foster Milano sink has an ingenious design that makes it simple to use a large set of optional accessories. On the topmost supporting step, the innovative Black grids slide, creating a large and practical surface to ripse food and creckery. The second step is meant to support

a large and practical surface to rinse food and crockery. The second step is meant to support and allow the sliding of a complete combination of accessories, which make some operations practical and safe: rinse, drain, slice, grate... everything can be done inside the sink. The third supporting step is on the bottom of the bowl. On this step one can rest the Black grids, making it possible to rinse foodstuffs without their coming in contact with the bottom of the sink,

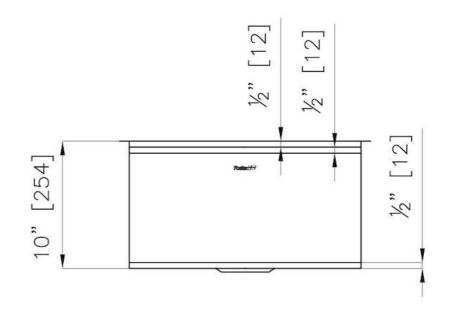
#### **TECHNICAL DATA**

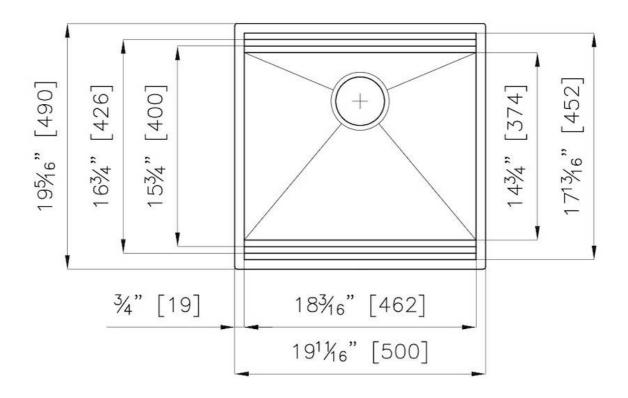
which may be dirty.

# Foster ==



# Foster ==

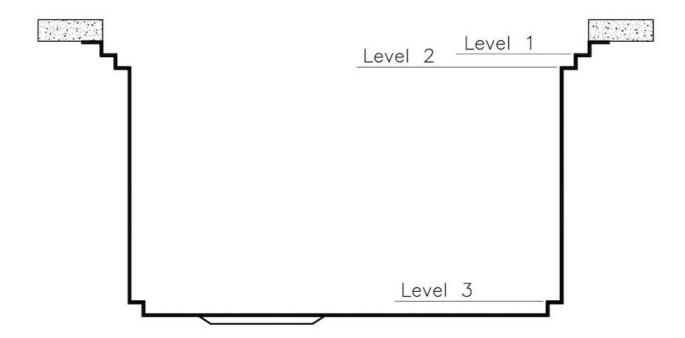






# Leonardo Optional accessories

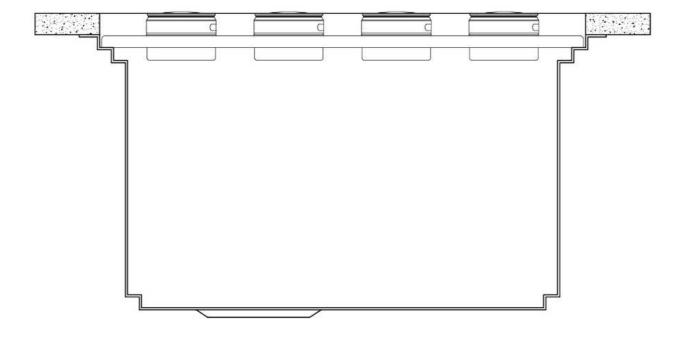
The "rails" system makes it possible to use a combination of numerous accessories. Grids, chopping boards, utensils' ranging system, bowls and containers of different dimensions can be alternated in the workspace with a simple gesture, and can easily be stacked, in order to be on hand at all times.





### Leonardo Level 1

Compatible accessories:





### Leonardo Level 2

Compatible accessories:

8153 100 8631 300 8644 101



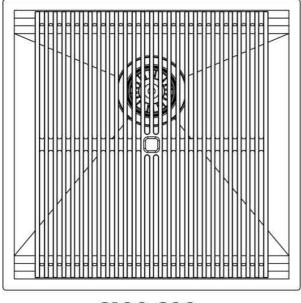


### Leonardo Level 3

Compatible accessories: 8100 600





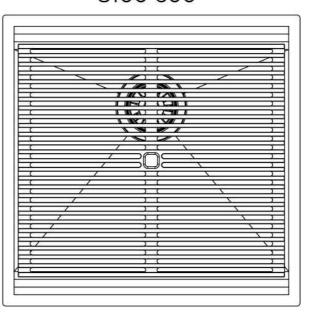


Edge positioning

8100 600

8100 600

Bottom positioning





#### **OPTIONAL ACCESSORIES**



**3 Bottles-holder set** 8100 621



**3 Bowls set** 8100 622



**4 Spices-holder set** 8100 620



Black Grid 8100 600



Chopping Board 8642 000



Chopping Board 8631 300



Grating kit complete with ring support and food collection tray

8159 101

\* only in combination with the accessory 8644 101



Stainless Steel dishes holder

8100 303

\* only in combination with the accessory 8644 101



Stainless steel perforated pan

8151 000

\* only in combination with the accessory 8644 101



Twin Chopping Board 8644 101



Waste disposer throat PVD Gold

8669 049




**White bowl** 8153 100




#### **RECOMMENDED PAIRINGS**



Faucet Capri Gold 8467 905



Milano Cooktop Gold 4 burners inLine 7640 909



Milano Induction Cooktop 4 Plate 7371 945